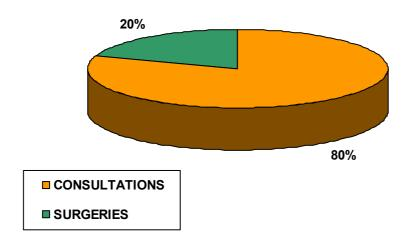
## DARWIN ANIMAL DOCTORS. GALAPAGOS ISLANDS. AINOA NIETO CLAUDIN. DVM.

## **MONTLY REPORT: SEPTEMBER 2014.**

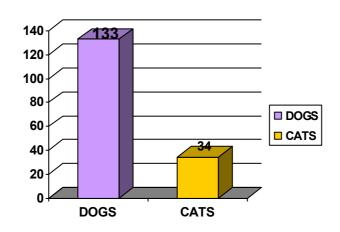
| TOTAL CASES        | 167 |
|--------------------|-----|
| SURGERY            | 33  |
| NEUTER             | 32  |
| PARASITE TREATMENT | 119 |
| SKIN DISEASE       | 15  |
| EAR DISEASE        | 4   |
| EYE DISEASE        | 7   |
| TRAUMA             | 16  |
| TICK DISEASE       | 16  |
| PARVOVIRUS         | 2   |
| DISTEMPER          | 2   |
| EUTHANASIA         | 2   |
| AURAL HEMATOMA     | 0   |
| TUMOR              | 2   |
| DIGESTIVE PROBLEM  | 14  |
| GENERAL CHECK      | 39  |
| EMERGENCY          | 17  |
| POISONING          | 1   |
| URINARY PROBLEMS   | 2   |
| GI OBSTRUCTION     | 1   |
| ABSCESS            | 2   |

| VOLUNTEERS       | COUNTRY | QUALIFICATION | WEEKS |
|------------------|---------|---------------|-------|
| María Ejarque    | SPAIN   | DVM           | 1     |
| Elizabeth Double | UK      | STUDENT       | 2     |
| Kate Bennett     | UK      | DVM           | 1     |

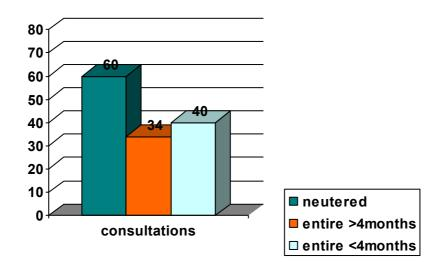
### PIE CHART 1: CONSULTATIONS (134) VS. SURGERIES (33)



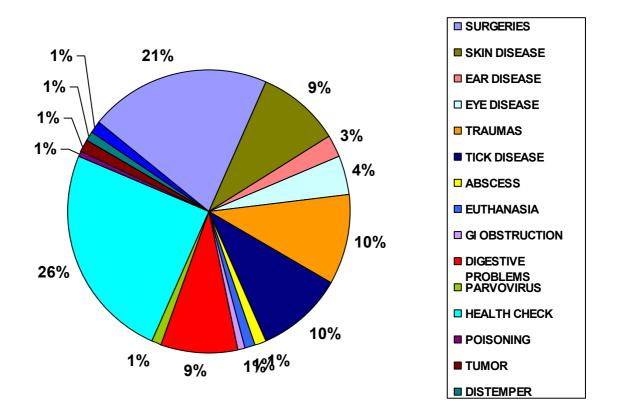
GRAPH 2: PATIENTS: DOGS (133) VS. CATS (34)



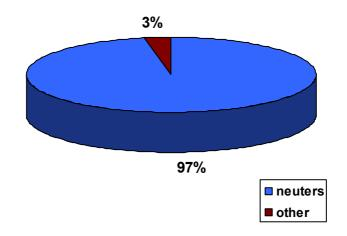
GRAPH 3: CONSULTATIONS: NEUTERED (60) / ENTIRE (74)



#### PIE CHART 4: TOTAL CASES

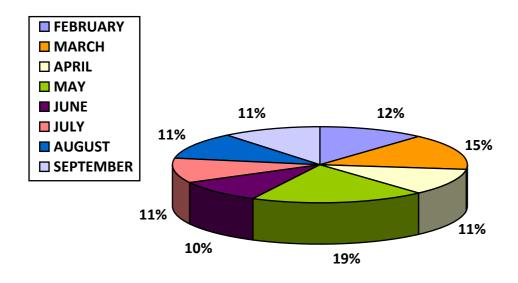


#### PIE CHART 5: TYPE OF SURGERY

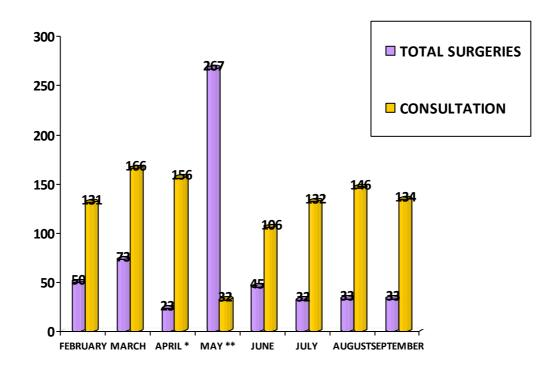


# EIGHT MONTHS SUMMARY: FROM FEBRUARY TO SEPTEMBER:

PIE CHART 1: TOTAL CASES (1559)



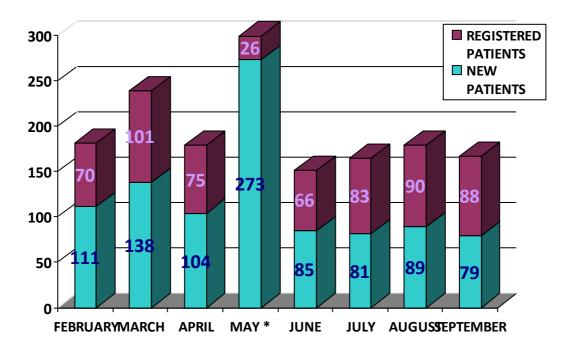
**GRAPH 2: SURGERIES (458) VS. CONSULTATIONS (591)** 



<sup>\*</sup> No volunteers for 3 weeks.

<sup>\*\*</sup> Sterilization Campaign.

GRAPH 3: NEW PATIENTS (960) VS REGISTERED PATIENTS (599)



<sup>\*</sup> Sterilization Campaign.